
KCIA Student Services

Engagement, Demographics and Services

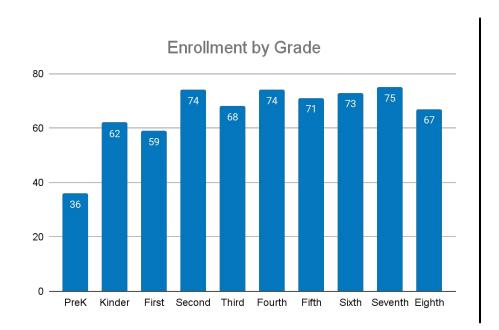


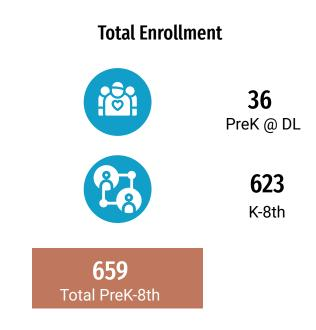
Engagement Measures

Enrollment

KCIA Enrollment Update

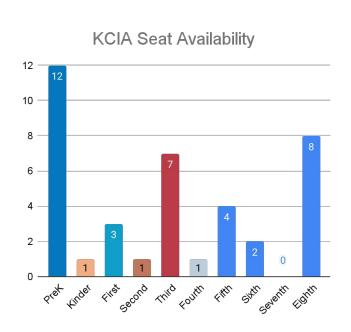
Updated February 18, 2025

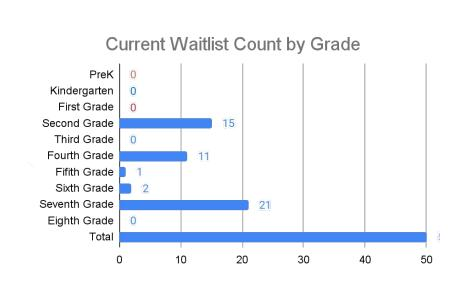




Open Seats and Waitlist Count

Updated February 18, 2025





Attendance

KCIA % Present Daily

Average % Present Daily-updated February 18, 2025

K-8th Grade

90.92%



Average % of student body present each day **Elementary**

91.23%



Average % of K-4th graders present each day Middle School

90.55%



Average % of 5th-8th graders present each day

KCIA Tiered Report

Updated February 18, 2025

K-8 Tier 1

67%

K-8 Tier 2

26%

K-8 Tier 3

7%

KCIA Attendance Tiers

The KCIA School-wide Attendance Plan analyzes student attendance data and prescribes intervention strategies in tiered levels. All students receive foundational strategies to encourage healthy attendance rates.

Tier 1 = attending at a rate of 90-100% Tier 2= attending at a rate of 80-89% Tier 3= attending at a rate below 80%

Demographics

Countries of Birth

KCIA students come from 31 countries. Currently 16% of our students are immigrants or refugees. Refugee students may belong to a nationality that is not the same as his/her birth country. Refugee families are often forced to flee their countries of nationality to the safety of a nearby refugee camp or evacuation point. Many of our students are born in refugee camps before arriving in the United States. For example, a student may have been born in Slovakia but his/her nationality is Somali.

Afghanistan	Burundi	Cameroon	Centra	al Afric	an Rep	ublic	Chad	Color	ıbia	Cuba	Djibouti
Egypt Eritre	a Ethiopia	Guatemala	Hondu	uras	Iraq	Kenya	Malaw	⁄i	Myanı	mar	Mexico
Nicaragua	Peru South	Africa Slova	kia	Soma	lia	Sudan	1	El Salv	ador (Syria	
Tanzania	Thailand	Turkey	Ugano	da	United	l States	6	Vietna	m	Zaire	

Home Languages

KCIA families speak 20 languages. Both written and spoken home-school communication is routinely translated and provided as options for parents in addition to English communication.

Arabic	MaiMai	Burmese	English		
French	Karen	Kinyarwanda	Marshallese		
Dari	Pashto	Farsi	Somali		
Spanish	Swahili	Kiswahili	Vietnamese		
Mashaguli Amharic		Oromo	Songolo		

Student Demographics

